

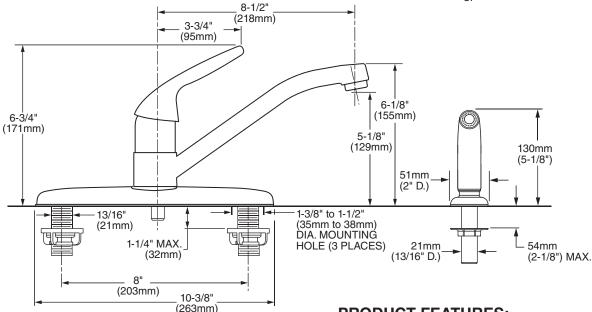
COLONY CHOICE SINGLE CONTROL KITCHEN FAUCET

FREE

4175.701 Shown

MODEL NUMBER:

- 4175.701 Kitchen Faucet Metal Lever Handle. Separate Color-Matched Handspray.
- 4175.701.F15 Kitchen Faucet Same as above. 1.5gpm flow rate.
- 4175.703 Kitchen Faucet Metal Lever Handle. Color-Matched handspray through escutcheon.
- 4175.703.F15 Kitchen Faucet Same as above. 1.5gpm flow rate.
- 4175.700 Kitchen Faucet Metal Lever Handle. Less Handspray.
 - 4175.700.F15 Kitchen Faucet Same as above. 1.5gpm flow rate.



GENERAL DESCRIPTION:

Brass 8-1/2" (218mm) long swivel spout (360° rotation). Metal lever handle. Washerless 40mm ceramic disc valve cartridge. Cast brass waterway with 1/2" male inlet shanks. Red/Blue index button at set screw location for hot/cold indicator. Metal escutcheon plate (escutcheon size 10-5/16"L x 2-3/8"W). 2.2qpm/8.3L/min. maximum flow rate, 1.5qpm/5.7 L/min. maximum flow rate for F15 models.

PRODUCT FEATURES:

Ceramic Disc Valve Cartridge: Assures a lifetime of drip-free performance.

Cast Brass Waterways with "City Shanks": Strong and durable. Integral tabs on casting provide a wobble-free installation.

Lead Free: Faucet contains ≤ 0.25% total lead content by weighted average.

Memory Position Valving: Allows user to turn valve on and off at preferred temperature setting without readjusting handle position each time.

Large "Comfort Zone": Allows easy fine tuning of temperature.

Simple Installation: Fast and easy one person installation. Faucet drops in from top. Quick spin nuts secure faucet in place.

SUGGESTED SPECIFICATION:

Single control kitchen faucet shall feature cast brass waterway. Shall also feature washerless 40mm ceramic disc valve cartridge. Brass swivel spout. Fitting shall be American Standard Model # 4175.

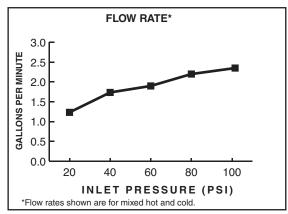


COLONY CHOICE SINGLE CONTROL KITCHEN FAUCET

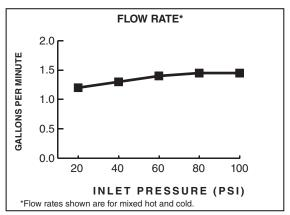
CODES AND STANDARDS

These products meet or exceed the following codes and standards:

ANSI A117.1 ASME A112.18.1 CSA B125 NSF 61/Section 9 & Annex G



2.2gpm/8.3L/min. FLOW RATE



1.5gpm/5.7 L/min. FLOW RATE

		Finish Options		
Product		Polished Chrome	PVD Stainless Steel	Oil Rubbed Bronze
Number	Description	002	075	242
4175.701	Kitchen Faucet. Separate Color-Matched Handspray.			
4175.701.F15	Same as above. 1.5gpm/5.7 L/min. flow rate.			
4175.700	Kitchen Faucet. Less Handspray.			
4175.700.F15	Same as above. 1.5gpm/5.7 L/min. flow rate			
4175.703	Kitchen Faucet. Color-Matched Handspray through escutcheon.			
4175.703.F15	Same as above. 1.5gpm/5.7 L/min. flow rate.			

Meets the American Disabilities Act Guidelines and ANSI A117.1 Requirements for the physically challenged.