
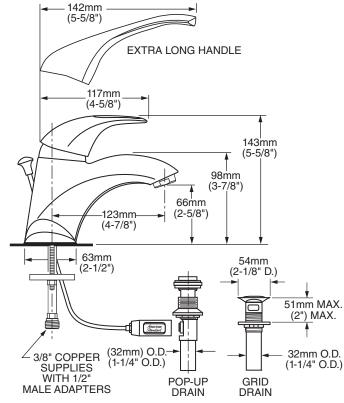


RELIANT® 3 SINGLE CONTROL LAVATORY FAUCET



7385.040 Shown



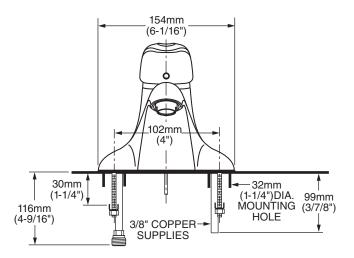
GENERAL DESCRIPTION:

All metal body with choice of Metal Lever or Indexed Metal Lever Handle. Washerless 47mm ceramic disc valve cartridge with integral hot limit safety stop. Durable cast brass waterway with copper supplies (available with or without 1/2" male adapters). 20" (500mm) long flexible stainless steel drain cable is pre-assembled to faucet body (on 7385.040/045). Metal Speed Connect[®] drain body (on 7385.040/045) with 1-1/4" (32mm) tail piece. 1.5 gpm/5.7L/min. maximum flow rate.

SUGGESTED SPECIFICATION

MODEL NUMBER:

- □ **7385.040 Reliant 3 Single Control Centerset** Metal Lever Handle. Metal Speed Connect[®] pop-up drain. 3/8" copper supplies.
- □ 7385.043 Reliant 3 Single Control Centerset Indexed Metal Lever Handle. Grid drain. Less pop-up hole.
- **7385.044 Reliant 3 Single Control Centerset** Same as above. Less drain. Less pop-up hole.
- □ **7385.045 Reliant 3 Single Control Centerset** Metal Lever Handle. Metal Speed Connect[®] pop-up drain. 3/8" copper supplies with 1/2" male adapters.
- □ 7385.046 Reliant 3 Single Control Centerset Indexed Metal Lever Handle. Grid drain. Less pop-up hole.
- **7385.047 Reliant 3 Single Control Centerset** Same as above. Less drain. Less pop-up hole.



PRODUCT FEATURES:

Cast Brass and copper waterway: Strong and durable. **Ceramic Disc Valve Cartridge:** Assures smooth, precise valve control and a lifetime of drip-free, maintenance-free performance.

Adjustable Hot Limit Safety Stop: Limits the amount of hot water allowed to mix with cold. Reduces the risk of accidental scalding.

Lead Free: Faucet contains $\leq 0.25\%$ total lead content by weighted average.

- Exclusive Speed Connect Metal Drain:
- Fewer parts. Installs in less time.
- No adjustments required seals the first time, every time.

• Flexible stainless steel cable - installs effortlessly in tight spaces. **Choice of Finishes:** Available in Polished Chrome or Satin Nickel (PVD).

Single control lavatory fitting shall feature an all metal body with metal lever handle. Shall feature a cast brass and copper waterway. Shall also feature a washerless ceramic disc valve cartridge with integral hot limit safety stop. Shall also feature a metal drain body with stainless steel cable actuation. Fitting shall be American Standard Model # 7385.____.

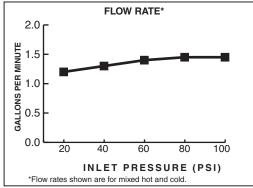
{merican Standard

RELIANT® 3 SINGLE CONTROL LAVATORY FAUCET

CODES AND STANDARDS

These products meet or exceed the following codes and standards:

ANSI A117.1 ASME A112.18.1 CSA B 125 NSF 61/Section 9 and Annex G



					Finish Options		
Product					Polished Chrome	PVD Satin Nickel	
Number					002	295	
7385.040	Reliant 3 Single Control Centerset. Metal Lever Handle. Metal Speed Connect [®] pop-up drain. 3/8" copper supplies.						
7385.043	Reliant 3 Single Control Centerset. Indexed Metal Lever Handle. Grid drain. Less pop-up hole.						
7385.044	Reliant 3 Single Control Centerset. Same as above. Less drain. Less pop-up hole.						
Reliant 3 Single Control Centerset. Metal Lever Handle. Metal Speed Connect [®] pop-up drain.7385.045Reliant 3 Single Control Centerset. Metal Lever Handle. Metal Speed Connect [®] pop-up drain.7385.0453/8" copper supplies with 1/2" male adapters.							
7385.046	Reliant 3 Single Control Centerset. Indexed Metal Lever Handle. Grid drain. Less pop-up hole.						
7385.047 Reliant 3 Single Control Centerset. Same as above. Indexed Less drain.Less pop-up hole.							
 Guidelines and ANSI A117.1 Requirements for the physically challenged. *PCA — Pressure Compensating **To modify a product, add suffix after the 4th digit (ex. 2064<u>F05</u>101.002) ***Modified product models are NOT WaterSense certified. 			Metal Lever Handle Speed Connect metal drain	Indexed (Red/Blue) metal lever handle • Less drain, less pop-up hole	Indexed (Red/Blue) metal lever handle Less drain, less pop-up hole		
Available Modifications***			Part Suffix**	Part Suffix**	Part Suffix**		
Drain		Less Pop-up Drain; With Hole and Pop-up Rod	XPR				
Handle Options	T	Indexed Metal Lever Handle (Red/Blue)	RB	Included	Included		
Har Opti		Long lever handle	LH	LH	LH		
		0.5gpm (1.9Lpm) PCA* Spray	F05	F05		F05	
ontrol ons		Vandal-Resistant 1.5gpm/5.7L/min. PCA* Aerator		V15	V15		
Flow Control Options		1.0gpm (3.8Lpm) PCA Aerator	F10	F10	F10		
ш –	\bigcirc	Vandal-Besistant					

Vandal-Resistant

1.0gpm (3.8Lpm) PCA Aerator Non-Aerated Vandal-Resistant

0.5gpm/1.9L/min. PCA Spray

__V10

__V10

___V05

__V10

___V05